

Data sheet

# DF plus HS



### DF plus HS

#### **Technical data**

Туре	-			DF plus HS		
Accuracy class	%			≤±0.04		
Rated torque (Md <sub>n</sub> )	Nm	500	1,000	2,000	3,000	4,000
Torque measuring system						
Technology	-			Rotating		
Rated torque (Md <sub>n</sub> ) <u>#1</u>	Nm	500	1,000	2,000	3,000	4,000
Rated torque short measurement range (optional, minimum) (Md <sub>ns</sub> ) $\underline{\#2}$	Nm			N/A		
Accuracy class extended (for Md <sub>n</sub> )	%			≤±0.03		
Outputs	-		Frequency	, Voltage, CA	N bus, Alert	
Test signal	-			see test repor	t	
Mechanical dimensions <u>#3</u>						
Outer diameter of rotor <u>#4</u>	mm			124		
Lengths (Rotor, without centering)	mm			88		
Pitch circle diameter <u>#5</u>	mm			105.0		
Speeds and speed measuring systems						
Speed detection (integrated)	-			without		
Speed detection (optional)	-			without		
Maximum Speed without speed detection system	rpm			32,000		
Optional increased speed <u>#6</u>	rpm	40,000	40,000	N/A	N/A	N/A
Maximum speed with magnetic speed encoder	rpm			N/A		
Maximum speed with optical speed encoder	rpm			N/A		
Maximum speed with inductive speed encoder	rpm			N/A		
Torque accuracy class per output type (related to $\mathrm{Md}_{n})$		-				
Frequency output	%			≤±0.04		
CAN output	%			≤±0.04		
Voltage output	%			≤±0.05		
Current output	%			N/A		
Frequency output (option higher accuracy)	%			≤±0.03		
CAN (option higher accuracy)	%			≤±0.03		

©2023, ATESTEO GmbH & Co. KG, This product data sheet was created on 06.01.2023.

### DF plus HS

#### **Technical data**

Туре	-			DF plus HS		
Accuracy class	%			≤±0.04		
Rated torque (Md <sub>n</sub> )	Nm	500	1,000	2,000	3,000	4,000
Linearity deviation including hysteresis related to I	Md <sub>n <u>#7</u></sub>					-
Frequency, 0%30%	%			≤±0.010		
Frequency, 30%60%	%			≤±0.020		
Frequency, 60%100%	%			≤±0.030		
CAN, 0%30%	%			≤±0.010		
CAN, 30%60%	%			≤±0.020		
CAN, 60%100%	%			≤±0.030		
Voltage output	%			≤±0.05		
Current output	%			N/A		
Rel. standard deviation of the reproducibility accord	rding to DIN 1319, by r	eference to va	ariation of the	output signal (	rel. to Md <sub>n</sub> )	
Frequency output	%			≤±0.03		
CAN output	%			≤±0.03		
Voltage output	%			≤±0.05		
Current output	%			N/A		
Temperature influence per 10K in the nominal tem	perature range on the	output signal	related to the	actual value o	of signal span (	(rel. to Md <sub>n</sub> )
Frequency output	%			≤±0.04		
CAN output	%			≤±0.04		
Voltage output	%			≤±0.05		
Current output	%			N/A		
Temperature influence per 10K in the nominal tem	perature range on the	zero signal (r	el. to Md <sub>n</sub> )			
Frequency output	%			≤±0.04		
CAN output	%			≤±0.04		
Voltage output	%			≤±0.05		
Current output	%			N/A		
Long-term drift over 48h at reference temperature						
Voltage output	mV		<1.5	5 / <3.0 / <0.8 /	<1.5	
Current output	μΑ			N/A		

©2023, ATESTEO GmbH & Co. KG, This product data sheet was created on 06.01.2023.

### DF plus HS

#### **Technical data**

Туре	-			DF plus HS		
Accuracy class	%			≤±0.04		
Rated torque (Md <sub>n</sub> )	Nm	500	1,000	2,000	3,000	4,000

Nominal sensitivity (range between zero torque and r		5 / 00 / 00 / 100
Frequency output	kHz	5 / 20 / 30 / 120
Voltage output	V	5.0 / 10.0 / 2.5 / 5.0
Current output	mA	N/A
Output signal at zero torque		
Frequency output	kHz	10 / 60 / 60 / 240
Voltage output	V	0.0 / 0.0 / 2.5 / 5.0
Current output	mA	N/A
Nominal output signal		
Frequency output at positive nominal value	kHz	15 / 80 / 90 / 360
Frequency output at negative nominal value	kHz	5 / 40 / 30 / 120
Voltage output at positive nominal value	V	5 / 10 / 5 / 10
Voltage output at negative nominal value	V	-5 / -10 / 0 / 0
Current output at positive nominal value	mA	N/A
Current output at negative nominal value	mA	N/A
Max. modulation range		
Frequency output	kHz	0420
Voltage output	V	-12.012.0
Current output	mA	N/A
Group delay time (main TCU)		
Frequency output	μs	300
Voltage output	μs	300
CAN	μs	800

©2023, ATESTEO GmbH & Co. KG, This product data sheet was created on 06.01.2023.

Nominal radial displacement (rotor - stator)

Tolerated radial displacement (rotor - stator) #8

Tolerance to nominal axial displacement (rotor - stator)

Nominal axial displacement (rotor - stator) #8

### DF plus HS

N/A

N/A

N/A

N/A

#### **Technical data**

echnicat data							
Туре		-			DF plus HS		
Accuracy class		%			≤±0.04		
Rated torque (Md <sub>n</sub> )		Nm	500	1,000	2,000	3,000	4,000
Speed measuring system Ind	uctive (track at	rotor)					
Pulse per rev (PPR)		ppr.			N/A		
Maximum speeds (related to PPR)		rpm			N/A		
Max. output frequency (RS422)		kHz			N/A		
Minimum speed for sufficient pulse stability		rpm			N/A		
Speed measuring system Ma	gneto resistive	(2 tracks appr	ox. 90 degree	e phase shifte	d)		
Pulses per rev (PPR)		ppr.			N/A		
Maximum speeds (related to PPR)		rpm			N/A		
Max. output frequency (RS422)		kHz			N/A		
Minimum speed for sufficient pulse stability		rpm			N/A		
Nominal clearance (sensor - pole ring)		mm			N/A		
Working airgap (sensor - pole ring)		mm			N/A		
Nominal axial displacement (rotor - stator) #	<u>8</u>	mm			N/A		
Tolerance to nominal axial displacement (ro	or - stator)	mm			N/A		
Speed measuring system Opt	ical						
Pulses per rev (PPR)		ppr.			N/A		
Maximum speeds (related to PPR)		rpm			N/A		
Max. output frequency (RS422)		kHz			N/A		
Minimum speed for sufficient pulse stability		rpm			N/A		

mm

mm

mm

mm

©2023, ATESTEO GmbH & Co. KG, This product data sheet was created on 06.01.2023.

### DF plus HS

#### **Technical data**

Туре	-			DF plus HS		
Accuracy class	%			≤±0.04		
Rated torque (Md <sub>n</sub> )	Nm	500	1,000	2,000	3,000	4,000
Angular measuring system						
Pulses per rev	ppr			N/A		
Resolution	٥			N/A		
Output signals	-			N/A		
Measurement ranges	٥			N/A		

©2023, ATESTEO GmbH & Co. KG, This product data sheet was created on 06.01.2023.

### DF plus HS

#### **Technical data**

Туре	-			DF plus HS		
Accuracy class	%			≤±0.04		
Rated torque (Md <sub>n</sub> )	Nm	500	1,000	2,000	3,000	4,000
Temperature ranges						
Nominal temperature range (Rotor)	°C			080		
Operating temperature range (Rotor) #9	°C			-2085		
Storage temperature range (Rotor)	°C			-3085		
Nominal temperature range (Stator)	°C			080		
Operating temperature range (Stator) #10	°C			-2085		
Storage temperature range (Stator)	°C			-3085		
Nominal temperature range (TCU)	°C			070		
Operating temperature range (TCU)	°C			-2070		
Storage temperature range (TCU)	°C			-3085		
Mechanical shock (EN 60068-2-27)						
Quantity	-			1,000		
Duration	ms			3		
Acceleration	m/s²			650		
Vibration load (EN 60068-2-6)						
Frequency	Hz			102,000		
Duration	min.			150		
Acceleration	m/s²			200		
Load limits <u>#11</u>						
Limit torque, related to Md <sub>n</sub>	%	475	300	275	250	225
Breaking torque approx., related to Md <sub>n</sub>	%	950	600	550	500	450
Axial limit force	kN	12.00	14.00	20.00	25.00	50.00
Lateral limit force	Ν	995.00	1,250.00	2,340.00	3,235.00	5,180.00
Bending limit torque	Nm	68.00	85.00	155.00	214.00	355.00

©2023, ATESTEO GmbH & Co. KG, This product data sheet was created on 06.01.2023.

### DF plus HS

#### **Technical data**

Туре	-			DF plus HS		
Accuracy class	%			≤±0.04		
Rated torque (Md <sub>n</sub> )	Nm	500	1,000	2,000	3,000	4,000
Mechanical values						
Torsional stiffness	kNm/rad	296	382	674	857	1,280
Angle of twist at Md <sub>n</sub>	٥	0.097	0.150	0.170	0.200	0.179
Axial stiffness	kN/mm	602	707	1,045	1,275	1,685
Radial stiffness	kN/mm	62	79	146	202	304
Bending stiffness	kNm/°	3.50	4.50	8.50	11.50	17.50
Deflection at axial limit force	mm	<0.03	<0.03	<0.03	<0.03	<0.04
Additional radial deviation at lateral limit force	mm			<0.02		
Parallel deviation at bending limit torque	mm	<0.04	<0.04	<0.04	<0.04	<0.05
Inherent frequency	Hz	1,400	1,500	2,100	2,400	3,100
Balance quality-level (DIN ISO 1949)	-			G2.5		
Inertia of rotor	kgm²	0.0031	0.0031	0.0031	0.0032	0.0032
Max. limits for relative shaft vibration (peak to peak) #12	μm			$S_{(p-p)} = \frac{9000}{\sqrt{n}}$		

 $@2023, \mbox{ATESTEO}\ \mbox{GmbH}\ \&$  Co. KG, This product data sheet was created on 06.01.2023.

### DF plus HS

#### **Technical data**

Туре	-			DF plus HS		
Accuracy class	%			≤±0.04		
Rated torque (Md <sub>n</sub> )	Nm	500	1,000	2,000	3,000	4,000
Weight approx.						
Rotor <u>#13</u>	kg	1.7	1.7	1.8	1.8	1.9
Stator (without speed encoder) #13	kg			0.60		
Mounting distances (without optional speed detection syst	em)					
Nominal radial displacement (rotor - stator)	mm			3		
Tolerance to nominal radial displacement (rotor - stator)	mm			+1/-2		
Nominal axial displacement (rotor - stator) <u>#8</u>	mm			30		
Tolerance to nominal axial displacement (rotor - stator)	mm			≤±1		
Flatness and concentricity tolerances rotor						
Circular run-out-axial tolerance #14	mm			0.01		
Circular run-out-radial tolerance #14	mm			0.01		
Power supply						
Nominal supply	V (DC)			24		
Supply range #15	V (DC)			2325		
Max. current consumption in measuring mode	А			<1		
Max. current consumption in start-up mode	А			<2		
Nominal power consumption	W			<24		
Load resistance						
Frequency output	-			RS422		
Voltage output	kOhm			≥50		
Dynamic						
Frequency output	kHz			≤6		
Voltage output	kHz			≤6		
Current output	kHz			N/A		
CAN output conversation rate	1/s			≤2,000		

©2023, ATESTEO GmbH & Co. KG, This product data sheet was created on 06.01.2023.

### DF plus HS

#### **Technical data**

Туре	-			DF plus HS		
Accuracy class	%			≤±0.04		
Rated torque (Md <sub>n</sub> )	Nm	500	1,000	2,000	3,000	4,000
Miscellaneous	-					
Protection class (rotor)	-			IP54		
Protection class (stator)	-			IP54		
Protection class (rotor, extended)	-			N/A		
Protection class (stator, extended)	-			N/A		
Pitch circle screw information	-	16 * M12 (10.9)	16 * M12 (10.9)	16 * M12 (12.9)	16 * M12 (12.9)	16 * M12 (12.9)
CAN	-			2B		
Configuration interface	-			Ethernet		
Central hole	mm			N/A		
Material	-			Titanium		
Measuring range (related to Md <sub>n</sub> )	%			110		
Compatible evaluation units (TCU)	-			TCU5		
Stator type	-			DF plus		
Sales information						
Article number	-	1000437 9	1000437 9	1000880 2	1000880 2	1000880 2
U.S. FCC certificate				No		

 $@2023, \mbox{ATESTEO}\ \mbox{GmbH}\ \&$  Co. KG, This product data sheet was created on 06.01.2023.

### DF plus HS

#### **Remarks and information**

Link no.	Торіс	Remark
#1	Nominal torque	Based on customer requests, the measurement systems can optionally be optimized for not listed nominal torque values (intermediate ranges possible).
#2	Second torque range	The written second nominal torque value (Md <sub>ns</sub> ) is the smallest possible. Greater second torque ranges can be chosen on demand. Mechanical values and load limits vary between single and dual range torque meters. A data sheet for dual range torque meters with specific values can be requested.
#3	Dimensions	Mechanical dimensions are without engagement. Use the drawings and step files as master for your constructions.
#4	Detail in the drawings	Value can vary by optional components. Please find details to this attribute in the integrated drawings.
#5	Pitch circle diameter	The pitch circle diameter is identically at input and output side for most systems. More information is given in the drawings of a product.
#6	DF HS extended speed	DF HS 500 Nm and 1,000 Nm can have an extended maximum speed with slightly reduced accuracy class of 0.05%.
#7	Linearity	Values of Linearity deviation incl. Hysteresis can only be reached if positive and negative sensitivity values are used.
#8	Reference planes	Please check the drawings for information about the reference planes of this attribute.
#9	Temperature range (rotor)	No condensation allowed.
#10	Temperature range (stator)	No condensation allowed. Temperature related to housing ground point.

 $@2023, \mbox{ATESTEO}\ \mbox{GmbH}\ \&$  Co. KG, This product data sheet was created on 06.01.2023.

### DF plus HS

#### **Remarks and information**

Link no.	Торіс	Remark
#11	Load limits	The given values are only valid if no other load occurs at the same time. If the loads in sum are 100%, the max. error will be 0.3% of the nominal torque.
#12	Vibration limits	Vibration limits are not an influence to the machine. They reflect the allowed effect onto the rotor (ISO 7919-3). Parameter "n" is given in "r/min.".
#13	Weights	Weights are related to components without options like speed detection system. Please contact us for exact weight information of options.
#14	Flatness and concentricity tolerances	The parameters of "Flatness and concentricity tolerances rotor" are manufacturing tolerances.
#15	Supply voltage	The supply voltage range must be given at measurement system side. Long wires can reduce the voltage level from power supply to measurement system.

©2023, ATESTEO GmbH & Co. KG, This product data sheet was created on 06.01.2023.

## **DF plus**

### DF plus HS


Drawing



©2023, ATESTEO GmbH & Co. KG, This product data sheet was created on 06.01.2023.

### DF plus stator

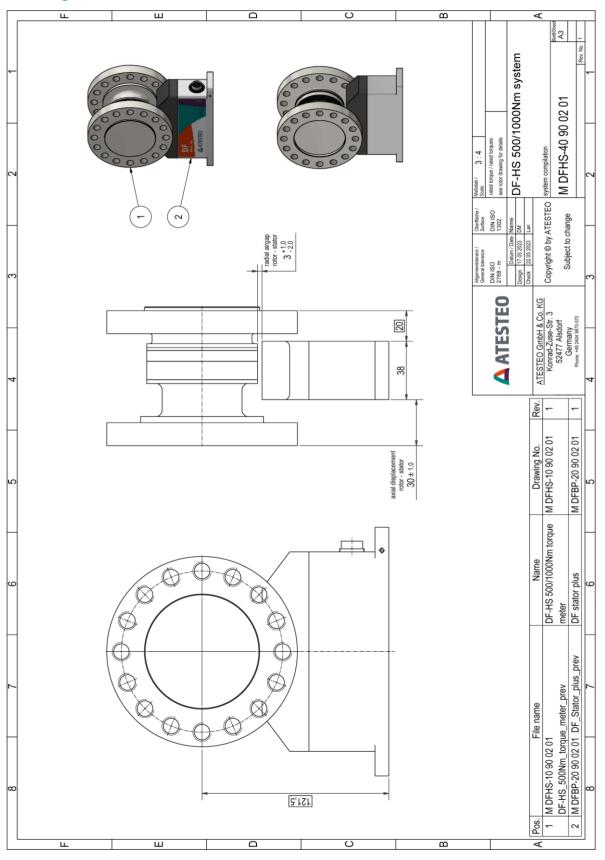
#### Drawing



 $@2023, \mbox{ATESTEO}\ \mbox{GmbH}\ \&$  Co. KG, This product data sheet was created on 06.01.2023.

### DF plus HS 500/1k **Nm System**

Drawing



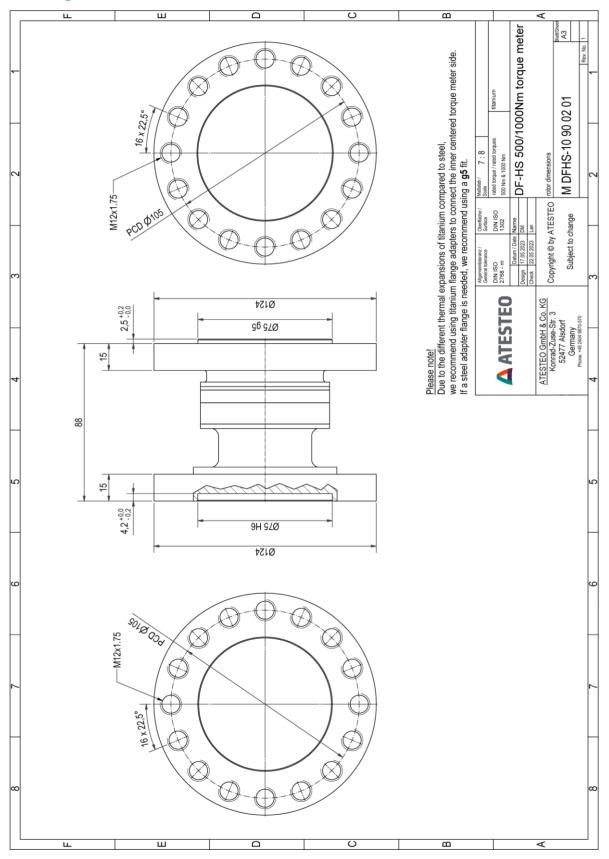
©2023, ATESTEO GmbH & Co. KG, This product data sheet was created on 06.01.2023.

The information contained in the product data sheet corresponds to the status quo at the time the document was created. ATESTEO continually further develops its products and reserves the right to make changes to the technical data. ATESTEO does not accept any liability for consequential losses arising from the use of this product data sheet or the information contained therein.

DF plus HS

### DF plus HS 500/1k Nm Rotor

Drawing

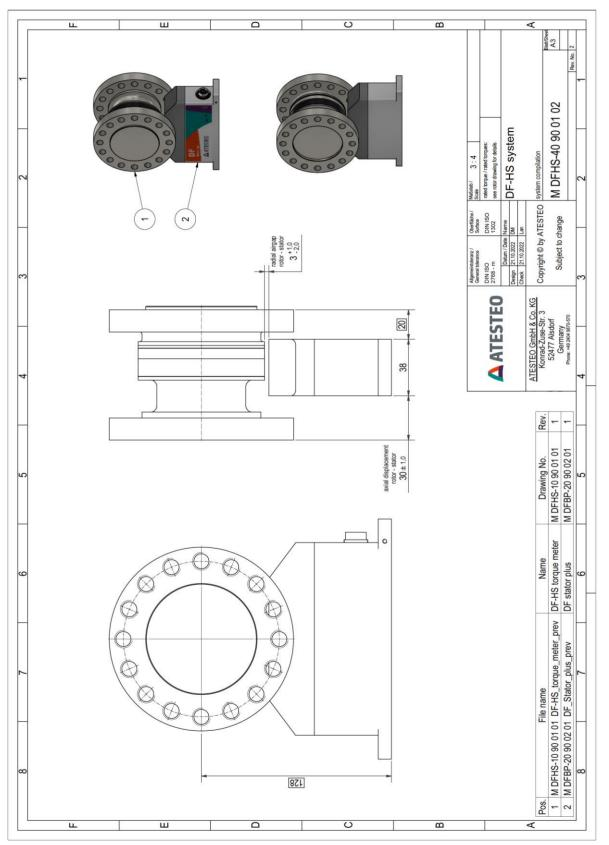


DF plus HS

©2023, ATESTEO GmbH & Co. KG, This product data sheet was created on 06.01.2023.

### DF plus HS 2k-4k Nm System

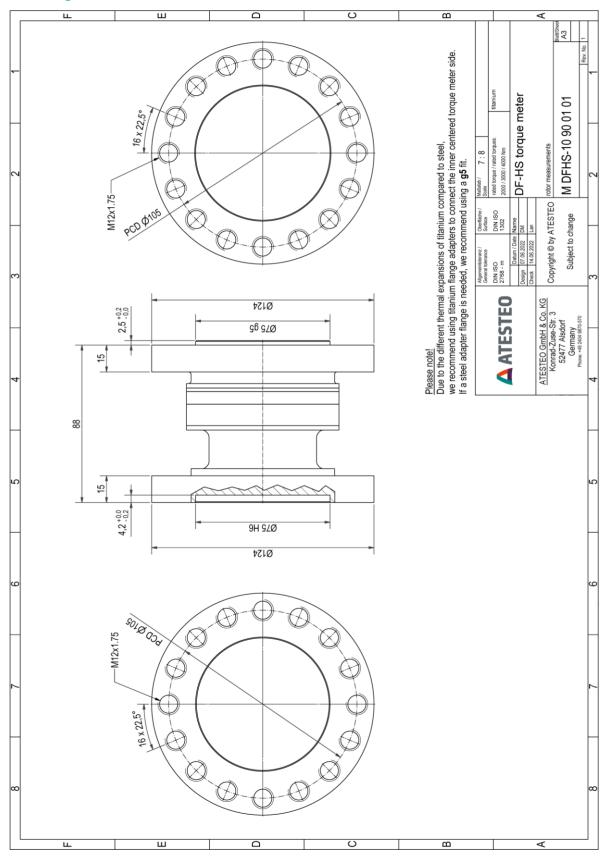
Drawing



 $@2023, ATESTEO\ GmbH\ \&\ Co.\ KG, This\ product\ data\ sheet\ was\ created\ on\ 06.01.2023.$ 

### DF plus HS 2k-4k **Nm Rotor**

Drawing



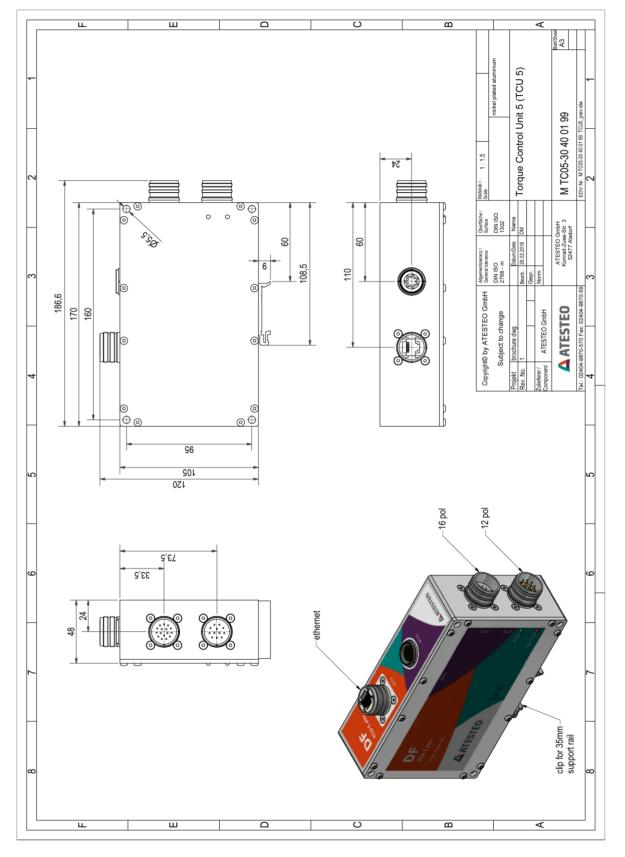
©2023, ATESTEO GmbH & Co. KG, This product data sheet was created on 06.01.2023.

The information contained in the product data sheet corresponds to the status quo at the time the document was created. ATESTEO continually further develops its products and reserves the right to make changes to the technical data. ATESTEO does not accept any liability for consequential losses arising from the use of this product data sheet or the information contained therein.

DF plus HS

## TCU5

#### Drawing



 $@2023, {\tt ATESTEO~GmbH~\&~Co.~KG}, {\tt This~product~data~sheet~was~created~on~06.01.2023}.$ 



Would you like to learn more about our products, solutions, and services in the area of measuring systems, vehicle equipment, and actuators? Just call us at +49 (0) 2404 9870 570 or send email to equipment@atesteo.com. Your personal ATESTEO contact would be pleased to assist you.





ATESTEO GmbH & Co. KG Konrad-Zuse-Straße 3 52477 Alsdorf Germany

Phone Email +49 (0) 2404 9870 - 0 info@atesteo.com

https://www.atesteo.com/en